Civilians <u>injured</u> during UOF Incident

Garda Members injured during UOF

Incident

Pepper Spray

Baton (Used)

Handcuffs (Used)

Anti Spit Guard

Unarmed Restraint

 \mathcal{O}

Month

Month

123

Month

Month

1005

YTD

YTD

YTD

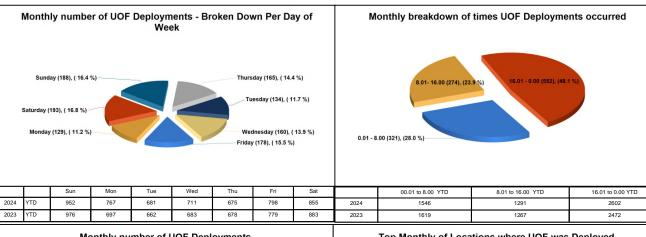
YTD

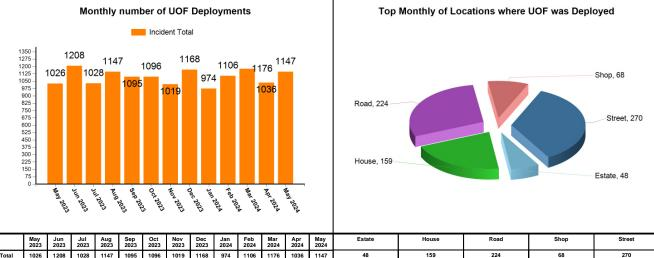


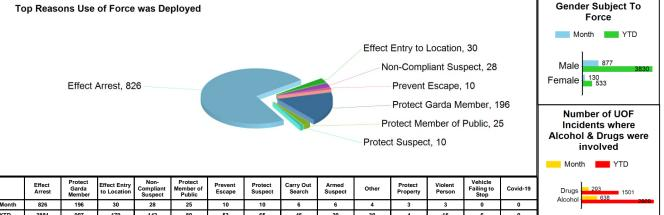
THIS DOCUMENT IS SELF CONTAINED AND SHOULD NOT BE COMPARED OR LINKED TO OTHER SOURCES. THE INFORMATION IS CORRECT AS OF June 10, 2024 at 20:10:31. PLEASE NOTE THIS IS AN AUTOMATED GENERATED REPORT. Each Incident may contain number of Use of Force peployments. This may be due to numerous Garda Members attending the incident or different equipment/factics being utilised.

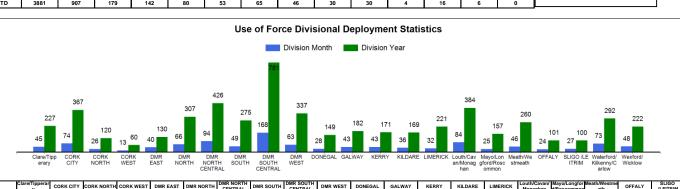
User deployments also include locations (breaching tools), animals (angry dog) & vehicles (stinger device)

TOTAL RECORDED USE OF FORCE (INCIDENTS)	Month	1,065	YTD	5,032	
TOTAL RECORDED USE OF FORCE (DEPLOYMENTS)	Month	1147	YTD	5439	
Number of Incidents on PULSE	Month	125,070	YTD	614,563	
% of Incidents involving Use of Force	Month	0.8515%	YTD	0.8188%	









275

Month YTD Taser (Used) YTD Month Less Lethal Firearm YTD Month Firearm (Used) ** NOTES: This is operational information which may be subject to change. Previous monthly incident data totals reported may change and affect YTD figures. Use of Force Incidents can be created outside of the monthly parameters. *Use of Force incidents can include multiple persons subject to force **This report is generated from information contained on the Garda Siochána PULSE system as per report issue date. ***UoF deployments also include locations (breaching tools), animals (angrydog) & vehicles (stinger device) 292 222